

Address: 507, Abhishree Adroit, Near BAPS Mandir, near Mansi Circle, Vastrapur, Ahmedabad -380015 +91 9773 22 55 12 | info@finwingsacademy.com | www.finwingsacademy.com



Call/Put.

Module 1

A course for improving your trading skills in options segment with broad based analysis.







Why Learn Options Trading?

Nowadays options trading are very common; every trader is lured by the returns generated within a short time.

But most of the traders end up losing their entire capital because of the insufficient knowledge about options trading.

Trading options are as a catalyst to new traders; but they can't handle the reaction occurred after the trades.


This course will give you the proper knowledge about what options are how actually one should indulge in it and then trade.

- There are different options strategies for different market movements. You will learn, How to analyse an option chain like interpretation of open interest and volume and its calculations.
- Practical sessions for understanding these concepts will be conducted during the live market sessions.



About the Course

- This course will give you the basic knowledge about the futures trading and indepth knowledge about the options trading - strategies and its analysis.
- You will also learn how to analysis an option chain and participants wise Open Interest in different market phases.
- Options Trading strategies in different market trends with practical application will be discussed.
- This is a career oriented course in financial market; a part of BFSI segment.

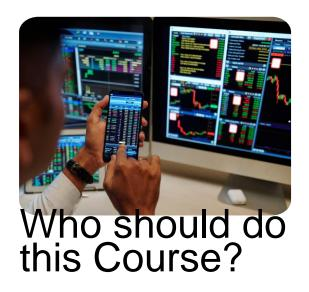




Our Curriculum



- Introduction to derivatives
- Understating index
- Volume & open interest analysis
- All about options
- 30 options trading strategies



- Intraday Traders, Scalpers, Jobbers
- Individuals to be a self reliant trader.
- Want to seek career in financial markets in any segment.
- Those who want part time income apart from their present profession.



ontents

ധ

SID

- What Is Derivative?
- Types Of Derivative Markets
- Indian Derivatives Market
- Exchange Traded Derivatives In India
- Economic Functions Of The Derivative Market
- What Are Derivative Products
- Participants In Derivative Market

Understanding Index

- What is an Index?
- · Major Indices In India
- Index Derivatives

Volume & Open Interest

- Option Chain Analysis PCR
- Open Interest and its calculations
- Volume characteristics
- Participant Wise OI Analysis
- FII Statistical Analysis

Introduction to Forward and Future

- What Is Forward Contract?
- What Is Future Contract?
- Future Terminology Future Payoffs
- How To Calculate Future Price Understanding Beta - How to Apply Stock Future?
- Hedging Speculation- Arbitrage How A Hedger Use Nifty Future

Introduction to Options

- What Is An Option -Option Terminology
- Calls And Puts Money ness Of The Options (ATM,ITM,OTM)
- Option Pay Off And Its Types
- The Options Greeks (DELTA, GAMMA, VEGA, THETA, ROHO)
- What is DELTA Hedging? How it Works?




Options Strategies

During the curriculum 30 different options strategies will be discussed applicable in different market conditions and phases with practical applications.



- Those candidate willing to join this course should be at least 12th pass.
- This module will provide knowledge to a novice trader or anyone seeking a career in options trading segment.
 One should have the basic knowledge about Equity market and Derivative market.
- Apart from these requirements one should also be good in calculations and probabilities (Basic Mathematics).







Benefits of The Course

- You will be able to select & identify the securities to trade and improve your trade timing.
- Complete risk managed trading strategies and how to carry out adjustments in different market scenarios.
- All types of trader and investor can use these strategies with different techniques taught during the course. Studying volatility in derivative markets and how to predict the cash prices in futures are also some important aspects covered in this course.

Module 2







About Us

Finwings stock trading academy is one of the best stock trading academies in Ahmedabad providing crash courses, short term courses and medium-term courses focusing on those who Want to be a trader or invest in the Indian stock market. It was established with the core belief that each and every individual, whether a man or woman, aged or young need to be financially strong in order to have a secured life. That is why we stand as a strong institute to educate the people of India about the core and important aspects of the financial market in a very simple and unique way.

Address: 507, Abhishree Adroit, Near BAPS Mandir, near Mansi Circle, Vastrapur, Ahmedabad -380015 +91 9773 22 55 12 | info@finwingsacademy.com | www.finwingsacademy.com



Technical Analysis is an Advanced Course for self-trading and in Broking houses, financial institutions, Hedge Fund & Portfolio Management Management entities. This course based on experience and is research done for past 10 years in the Indian stock market. Stock market is a place where one can earn a handsome profit in any direction of the market; also it requires good skills, knowledge and good reflexes.

NSE courses, SEBI courses and BSE certification courses are now in huge demand in Financial Markets. These institutions need technical experts to serve their clients or for sell side analysis. This course is for NCFM certification examination by Education wing of NSE & SEBI as a professional TECHNICAL ANALYST.

This course includes preparation and certification of NSE NCFM along with theoretical and practical sessions on live software used in stock market trading. We provide studies on **tradingview.com & investing.com.** Also other paid software will be recommended as per need.



Technical Analysis is a method used to predict the future prices on the basis of historical price, volume and open interest. Technical Analysis can help investors anticipate what is likely to happen in coming days, weeks or months. You can easily interpret the trend of the market with the help of Price Analysis.

You will be trained to understand different types of charts which provide the inertia of the market trends. The magic of Candlestick Patterns is that they provide earlier signals on the top and bottom of the market where the reversal is possible. With the help of Trend line, Support & resistance you can identify some classic patterns for short term and long term investment. There are many and unique indicators and oscillators which helps you to identify the trend of the market, overbought - oversold and divergence indications, where the market trend may reverse for a bigger retracements.

Technical analysis is applicable to all trading securities like stocks, commodities, futures, options etc., where the price is influenced by the force of demand and supply. A technical analyst believes that the current price fully reflects all information about the securities. Likewise many trading strategies will be discussed with live practical analysis.







About the Course

- This is a customised trading strategy yielding high profits with low risk to ride the trends on breakouts.
- The dilemma of price reflects its historical movements and how it reacts in future is decoded by this strategy.
- Any trader or an investor can adapt this strategy for rectification of their trading system.



Who should do this Course?

- Intraday Traders, Positional Investors, Long Term Investors
- Brokers, Sub-brokers, Dealers
- Fund Managers, Research analysts, Research Experts
- Anyone interested in upgrading knowledge on how to trade in financial market.
- Want to seek career in financial markets in any segment.
- Those who want part time income apart from their present profession.





Our Curriculum















Why to learn Technical Analysis?

- Technical Analysis is a method used to predict the future prices on the basis of historical price, volume and open interest.
- Technical Analysis can help investors anticipate what is likely to happen in coming days, weeks or months.
- The benefit of this course is that you can generate intraday, short term and long term calls.
- You can easily interpret the trend of the market with the help of Price Analysis.





Eligibility Criteria

- Those candidate willing to join this course should be at least 12th pass.
- For any Technical Analysis course we recommend that candidate should have basic knowledge about capital market, derivative market and commodity market segments.
- Apart from these requirements one should also be good in calculations and probabilities (Basic Mathematics).



Benefits of The Course

- You will be able to select & identify the securities to trade and improve your trade timing.
- A complete risk managed strategy that has a very promising trading setup model in all market scenarios.
- All types of trader and investor can use this strategy with different techniques taught during the course.





Benefits of The Course

- Live market assistance after the course for 6 months.
- You will be able to select the stocks both, for trading and investment purpose.
- Mentoring Classroom sessions for one to one, strategy development and improvisation.
- Customized trading approach for individuals according to their frequency, i.e. Intraday, swing trading, positional trading, short term investment.
- Free Account opening



Thank You



Address: 507, Abhishree Adroit, Near BAPS Mandir, near Mansi Circle, Vastrapur, Ahmedabad -380015

> +91 9773 22 55 12 info@finwingsacademy.com www.finwingsacademy.com